Cree® XLamp® CXB1820 LED



PRODUCT DESCRIPTION

The XLamp® CXB1820 LED Array is a member of the second generation of the CXA family that delivers up to 30% higher efficacy and up to 20% higher lumens than the first generation in the same LES. The higher performance second generation CXA LED Arrays provide a drop-in performance upgrade to existing CXA LED designs to shorten product development time. In addition, the CXB LEDs also allow lighting manufacturers to achieve the same or better performance with a smaller LES, enabling a smaller, more impactful luminaire. Available in 2-step, 3-step and 5-step EasyWhite® bins, the CXB1820 LED delivers high lumen output and high efficacy in a single, easy-to-use package that eliminates the need for reflow soldering.

The CX Family LED Design Guide provides basic information on the requirements to use the CXB1820 LED successfully in luminaire designs.

FEATURES

- · 12-mm optical source
- Mechanical and optical design consistent with other CXA18 and CXB18 LEDs with a 12-mm optical source
- Available in 70-, 80- and 90-minimum CRI options
- Cree EasyWhite[®] 2-, 3- and 5-step binning
- · Forward voltage option: 36-V class
- · 85 °C binning and characterization
- Extremely uniform color over viewing angle
- Top-side solder connections
- Thermocouple attach point
- NEMA SSL-3 2011 standard flux bins
- · RoHS and REACh compliant
- UL® recognized component (E349212)

TABLE OF CONTENTS

Characteristics	2
Operating Limits	2
Flux Characteristics, EasyWhite® Order	
Codes and Bins	3
Relative Spectral Power Distribution	5
Electrical Characteristics	6
Relative Luminous Flux	7
Typical Spatial Distribution	8
Performance Groups - Brightness	8
Performance Groups - Chromaticity	9
Cree EasyWhite® Bins Plotted on the	
1931 CIE Color Space	10
Bin and Order Code Formats	12
Mechanical Dimensions	12
Thermal Design	13
Notes	14
Packaging	15





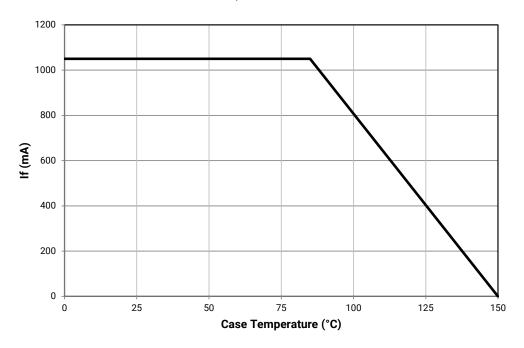
CHARACTERISTICS

Characteristics	Unit	Minimum	Typical	Maximum
Viewing angle (FWHM)	degrees		115	
ESD withstand voltage (HBM per Mil-Std-883D)	V			8000
DC forward current	mA			1050*
Reverse current	mA			0.1
Forward voltage (@ 550 mA, 85 °C)	V		35	38

^{*} Refer to the Operating Limits section.

OPERATING LIMITS

The maximum current rating of the CXB1820 is dependent on the case temperature (Tc) when the LED has reached thermal equilibrium under steady-state operation. The graph shown below assumes that the system design employs good thermal management (thermal interface material and heat sink) and may vary when poor thermal management is employed. Please refer to the Mechanical Dimensions section on page 12 for the location of the Tc measurement point.





FLUX CHARACTERISTICS, EASYWHITE® ORDER CODES AND BINS (I_F = 550 mA, T_I = 85 °C)

The following table provides order codes for XLamp CXB1820 LEDs. For a complete description of the order code nomenclature, please see the Bin and Order Code Formats section (page 12).

Nominal	CF	? *	Minir	num Lumin	ous Flux		2-Step	3-Step				5-Step	
CCT	Min	Тур	Group	Flux (lm) @ 85 °C	Flux (lm) @ 25 °C**	Group	Order Code	Group	Order Code	Group	Order Code	Group	Order Code
	70		S2	2780	3050							655	CXB1820-0000- 000N0BS265E
6500 K	70		S4	2990	3280							65E	CXB1820-0000- 000N0BS465E
0300 K	80		S2	2780	3050							65E	CXB1820-0000- 000N0HS265E
	00		S4	2990	3280							USL	CXB1820-0000- 000N0HS465E
	70		S2	2780	3050							57E	CXB1820-0000- 000N0BS257E
5700 K	70		S4	2990	3280							J/L	CXB1820-0000- 000N0BS457E
3700 K	80		S2	2780	3050							57E	CXB1820-0000- 000N0HS257E
	80		S4	2990	3280							3/6	CXB1820-0000- 000N0HS457E
	70		S2	2780	3050							50E	CXB1820-0000- 000N0BS250E
	70		S4	2990	3280							JUE	CXB1820-0000- 000N0BS450E
5000 K	80		S2	2780	3050			50G	CXB1820-0000- 000N0HS250G			50E	CXB1820-0000- 000N0HS250E
3000 K	80		S4	2990	3280			300	CXB1820-0000- 000N0HS450G			SUE	CXB1820-0000- 000N0HS450E
	90	92	R2	2420	2655			50G	CXB1820-0000- 000N0UR250G				
	90	92	R4	2600	2852			306	CXB1820-0000- 000N0UR450G				
	70		S2	2780	3050							40E	CXB1820-0000- 000N0BS240E
	70		S4	2990	3280							40E	CXB1820-0000- 000N0BS440E
4000 K	80		R4	2600	2852	40H	CXB1820-0000- 000N0HR440H	40G	CXB1820-0000- 000N0HR440G				
4000 K	- 00		S2	2780	3050	4011	CXB1820-0000- 000N0HS240H	40G	CXB1820-0000- 000N0HS240G				
	90	92	Q4	2260	2479	40H	CXB1820-0000- 000N0UQ440H	400	CXB1820-0000- 000N0UQ440G				
	90	92	R2	2420	2655	4 0H	CXB1820-0000- 000N0UR240H	40G	CXB1820-0000- 000N0UR240G				

Notes

- Cree maintains a tolerance of ±7% on flux and power measurements, ±0.005 on chromaticity (CCx, CCy) measurements and a tolerance of ±2 on CRI measurements. See the Measurements section (page 14).
- Cree XLamp CXB1820 LED order codes specify only a minimum flux bin and not a maximum. Cree may ship reels in flux bins higher than the minimum specified by the order code without advance notice. Shipments will always adhere to the chromaticity bin restrictions specified by the order code.
- * For 80 CRI minimum LEDs, CRI R9 minimum is 0 with a ±2 tolerance. For 90 CRI minimum LEDs, CRI R9 typical is 60.
- ** Flux values @ 25 °C are calculated and for reference only.



FLUX CHARACTERISTICS, EASYWHITE® ORDER CODES AND BINS (I_F = 550 mA, T_I = 85 °C) - CONTINUED

Nominal	CF	? I*	Minir	num Lumin	ous Flux		2-Step		3-9	-Step		5-Step	
CCT	Min	Тур	Group	Flux (lm) @ 85 °C	Flux (lm) @ 25 °C**	Group	Order Code	Group	Order Code	Group	Order Code	Group	Order Code
	80		R4	2600	2852	35H	CXB1820-0000- 000N0HR435H	35G	CXB1820-0000- 000N0HR435G				
3500 K	80		S2	2780	3050	3311	CXB1820-0000- 000N0HS235H	336	CXB1820-0000- 000N0HS235G				
3300 K	90	92	Q4	2260	2479	35H	CXB1820-0000- 000N0UQ435H	35G	CXB1820-0000- 000N0UQ435G				
	90	92	R2	2420	2655	3311	CXB1820-0000- 000N0UR235H	330	CXB1820-0000- 000N0UR235G				
	80		R2	2420	2655	30H	CXB1820-0000- 000N0HR230H	30G	CXB1820-0000- 000N0HR230G				
	00		R4	2600	2852	3011	CXB1820-0000- 000N0HR430H	300	CXB1820-0000- 000N0HR430G				
	90	92	Q2	2100	2304	30H	CXB1820-0000- 000N0UQ230H	30G	CXB1820-0000- 000N0UQ230G				
3000 K	90	92	Q4	2260	2479	3011	CXB1820-0000- 000N0UQ430H	300	CXB1820-0000- 000N0UQ430G				
			P4	1965	2156						CXB1820-0000- 000N0UP430U		
	90	92	Q2	2100	2304			30Q	CXB1820-0000- 000N0UQ230Q	30U	CXB1820-0000- 000N0UQ230U		
			Q4	2260	2479				CXB1820-0000- 000N0UQ430Q		CXB1820-0000- 000N0UQ430U		
	80		R2	2420	2655	27H	CXB1820-0000- 000N0HR227H	27G	CXB1820-0000- 000N0HR227G				
2700 K	80		R4	2600	2852	2/П	CXB1820-0000- 000N0HR427H	2/6	CXB1820-0000- 000N0HR427G				
2700 K	90	92	P4	1965	2156	27H	CXB1820-0000- 000N0UP427H	27G	CXB1820-0000- 000N0UP427G				
	90	92	Q2	2100	2304	2/11	CXB1820-0000- 000N0UQ227H	2/0	CXB1820-0000- 000N0UQ227G				

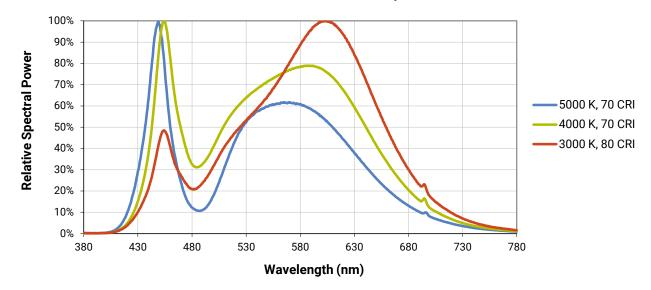
Notes

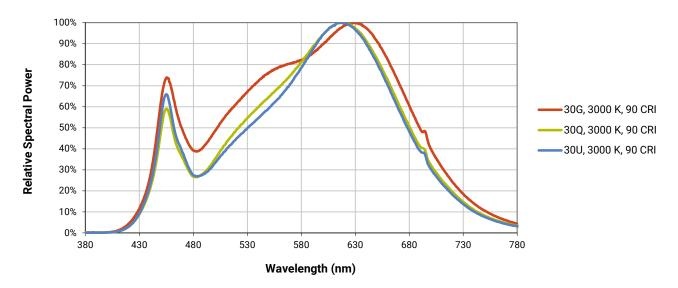
- Cree maintains a tolerance of ±7% on flux and power measurements, ±0.005 on chromaticity (CCx, CCy) measurements and a tolerance of ±2 on CRI measurements. See the Measurements section (page 14).
- Cree XLamp CXB1820 LED order codes specify only a minimum flux bin and not a maximum. Cree may ship reels in flux bins higher than the minimum specified by the order code without advance notice. Shipments will always adhere to the chromaticity bin restrictions specified by the order code.
- * For 80 CRI minimum LEDs, CRI R9 minimum is 0 with a ±2 tolerance. For 90 CRI minimum LEDs, CRI R9 typical is 60.
- ** Flux values @ 25 °C are calculated and for reference only.



RELATIVE SPECTRAL POWER DISTRIBUTION

The following graph is the result of a series of pulsed measurements at 550 mA and T_J = 85 °C.

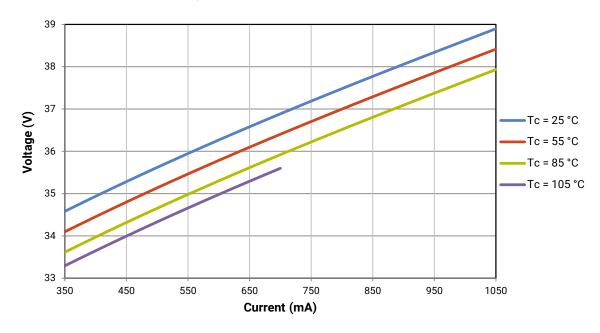






ELECTRICAL CHARACTERISTICS

The following graph is the result of a series of steady-state measurements.

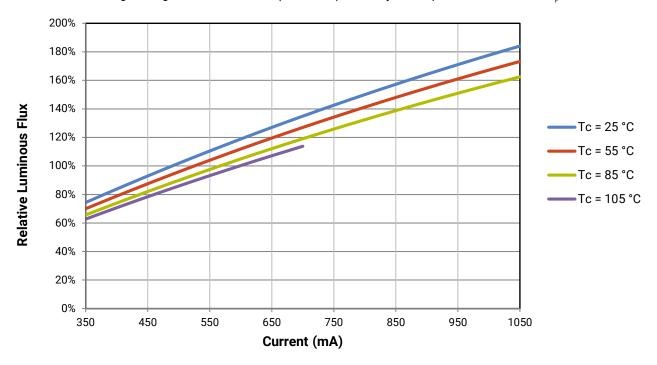




RELATIVE LUMINOUS FLUX

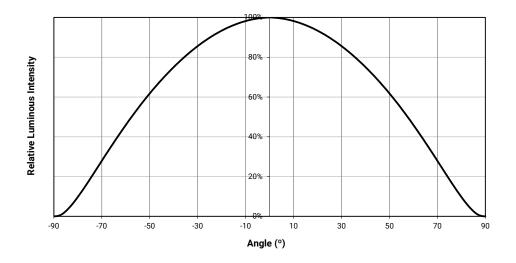
The relative luminous flux values provided below are the ratio of measurements of the CXB1820 LED at steady-state operation at the given conditions, divided by the flux measured during binning, which is a pulsed measurement at 550 mA at T_1 = 85 °C.

For example, at steady-state operation of Tc = 55 °C, I_F = 650 mA, the relative luminous flux ratio is 120% in the chart below. A CXB1820 LED that measures 2100 lm during binning will deliver 2520 lm (2100 * 1.2) at steady-state operation of Tc = 55 °C, I_F = 650 mA.





TYPICAL SPATIAL DISTRIBUTION



PERFORMANCE GROUPS - BRIGHTNESS ($I_F = 550 \text{ mA}, T_J = 85 ^{\circ}\text{C}$)

XLamp CXB1820 LEDs are tested for luminous flux and placed into one of the following bins.

Group Code	Minimum Luminous Flux	Maximum Luminous Flux
P4	1965	2100
Q2	2100	2260
Q4	2260	2420
R2	2420	2600
R4	2600	2780
S2	2780	2990
S4	2990	3200
T2	3200	3440



PERFORMANCE GROUPS - CHROMATICITY (T₁ = 85 °C)

XLamp CXB1820 LEDs are tested for chromaticity and placed into one of the regions defined by the following bounding coordinates.

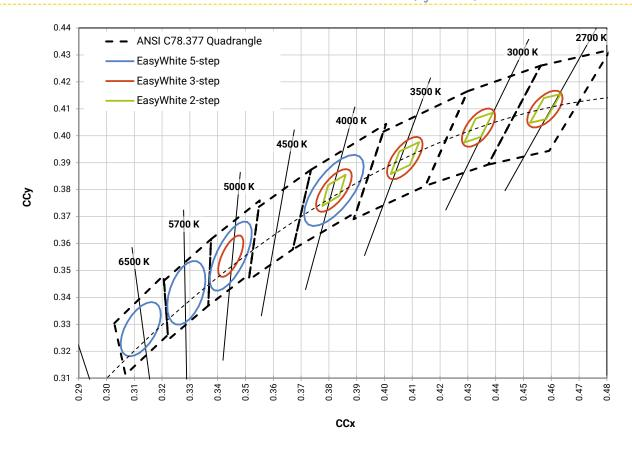
EasyWhite Color Temperatures - 2-Step							
Code	CCT	х	у				
		0.3777	0.3739				
40H	4000 K	0.3797	0.3816				
4 0H	4000 K	0.3861	0.3855				
		0.3838	0.3777				
		0.4022	0.3858				
35H	3500 K	0.4053	0.3942				
3511		0.4125	0.3977				
		0.4091	0.3891				
		0.4287	0.3975				
30H	3000 K	0.4328	0.4064				
зип	3000 K	0.4390	0.4086				
		0.4347	0.3996				
		0.4524	0.4048				
27H	2700 K	0.4574	0.4140				
2/П	2700 K	0.4633	0.4154				
		0.4581	0.4062				

	EasyWhite Color Temperatures - 3-Step Ellipse								
Bin Code	сст	Cente	r Point	Major Axis	Minor Axis	Rotation Angle			
Bill Code	CCI	х	у	а	b	(°)			
50G	5000 K	0.3447	0.3553	0.00840	0.00312	65.0			
40G	4000 K	0.3818	0.3797	0.00939	0.00402	53.7			
35G	3500 K	0.4073	0.3917	0.00927	0.00414	54.0			
30G	3000 K	0.4338	0.4030	0.00834	0.00408	53.2			
30Q	3000 K	0.4305	0.3935	0.00834	0.00408	53.2			
30U	3000 K	0.4274	0.3837	0.00834	0.00408	53.2			
27G	2700 K	0.4577	0.4099	0.00834	0.00420	48.5			

EasyWhite Color Temperatures - 5-Step Ellipse									
Bin Code CCT		Cente	r Point	Major Axis	Minor Axis	Rotation Angle			
Bill Code	Code CCT	х	у	а	b	(°)			
65E	6500 K	0.3123	0.3282	0.01110	0.00550	61.0			
57E	5700 K	0.3287	0.3417	0.01230	0.00600	72.0			
50E	5000 K	0.3447	0.3553	0.01400	0.00520	65.0			
40E	4000 K	0.3818	0.3797	0.01565	0.00670	53.7			

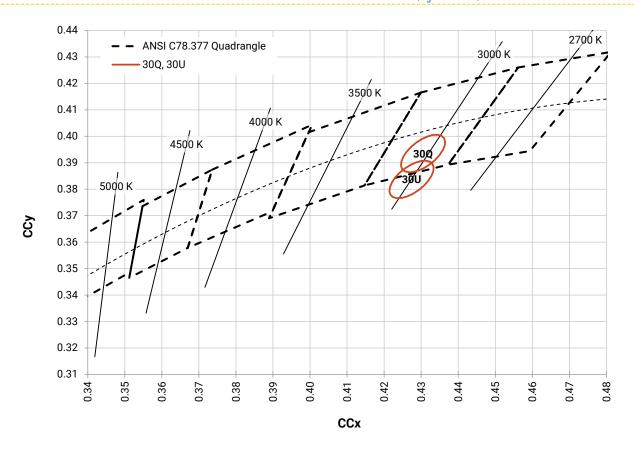


CREE EASYWHITE® BINS PLOTTED ON THE 1931 CIE COLOR SPACE (T, = 85 °C)





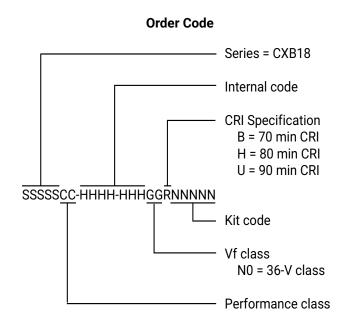
CREE EASYWHITE® BINS PLOTTED ON THE 1931 CIE COLOR SPACE (T, = 85 °C) - CONTINUED

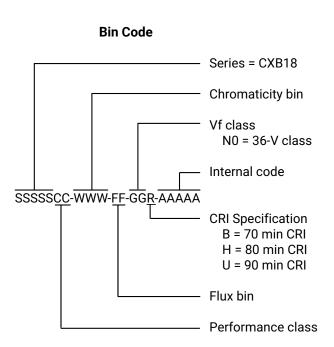




BIN AND ORDER CODE FORMATS

Bin codes and order codes are configured as follows:





MECHANICAL DIMENSIONS

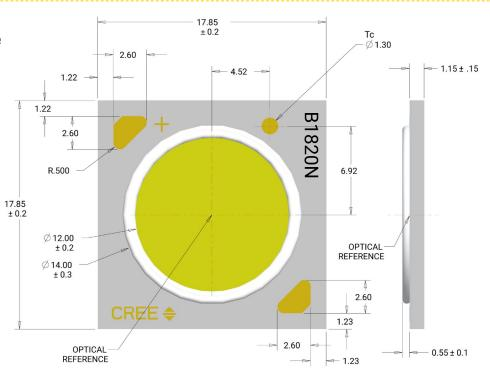
Dimensions are in mm.

Tolerances unless otherwise specified: ±.13

x° ±1°

Meaning of B1820N

B1820N = 36-V CXB1820





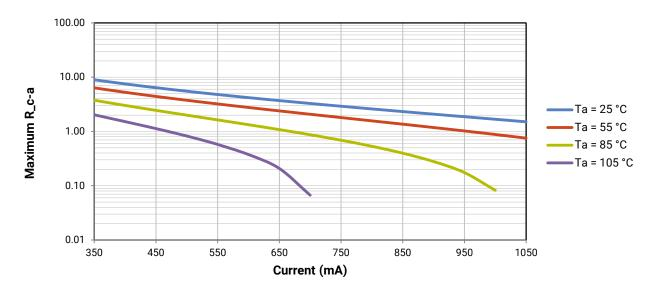
THERMAL DESIGN

The CXB family of LED arrays can include over a hundred different LED die inside one package, and thus over a hundred different junction temperatures (T_J). Cree has intentionally removed junction-temperature-based operating limits and replaced the commonplace maximum T_J calculations with maximum ratings based on forward current (I_F) and case temperature (Tc). No additional calculations are required to ensure the CXB LED is being operated within its designed limits. Please refer to page 2 for the Operating Limit specification.

There is no need to calculate for T_J inside the package, as the thermal management design process, specifically from solder point (T_{SP}) to ambient (T_a), remains identical to any other LED component. For more information on thermal management of Cree XLamp LEDs, please refer to the Thermal Management application note. For CXB soldering recommendations and more information on thermal interface materials (TIM) and connection methods, please refer to the Cree XLamp CX Family LEDs soldering and handling document. The CX Family LED Design Guide provides basic information on the requirements to use Cree XLamp CXB LEDs successfully in luminaire designs.

To keep the CXB1820 LED at or below the maximum rated Tc, the case to ambient temperature thermal resistance (R_c-a) must be at or below the maximum R_c-a value shown on the following graph, depending on the operating environment. The y-axis in the graph is a base 10 logarithmic scale.

As the figure at right shows, the R_c -a value is the sum of the thermal resistance of the TIM (R_t) plus the thermal resistance of the heat sink (R_t).





NOTES

Measurements

The luminous flux, radiant power, chromaticity and CRI measurements in this document are binning specifications only and solely represent product measurements as of the date of shipment. These measurements will change over time based on a number of factors that are not within Cree's control and are not intended or provided as operational specifications for the products. Calculated values are provided for informational purposes only and are not intended as specifications.

Pre-Release Qualification Testing

Please read the LED Reliability Overview for details of the qualification process Cree applies to ensure long-term reliability for XLamp LEDs and details of Cree's pre-release qualification testing for XLamp LEDs.

Lumen Maintenance

Cree now uses standardized IES LM-80-08 and TM-21-11 methods for collecting long-term data and extrapolating LED lumen maintenance. For information on the specific LM-80 data sets available for this LED, refer to the public LM-80 results document.

Please read the Long-Term Lumen Maintenance application note for more details on Cree's lumen maintenance testing and forecasting. Please read the Thermal Management application note for details on how thermal design, ambient temperature, and drive current affect the LED junction temperature.

RoHS Compliance

The levels of RoHS restricted materials in this product are below the maximum concentration values (also referred to as the threshold limits) permitted for such substances, or are used in an exempted application, in accordance with EU Directive 2011/65/EC (RoHS2), as implemented January 2, 2013. RoHS Declarations for this product can be obtained from your Cree representative or from the Product Documentation sections of www.cree.com.

REACh Compliance

REACh substances of very high concern (SVHCs) information is available for this product. Since the European Chemical Agency (ECHA) has published notice of their intent to frequently revise the SVHC listing for the foreseeable future, please contact a Cree representative to insure you get the most up-to-date REACh Declaration. REACh banned substance information (REACh Article 67) is also available upon request.

UL® Recognized Component

Level 4 enclosure consideration. The LED package or a portion thereof has been investigated as a fire and electrical enclosure per ANSI/UL 8750.

Vision Advisory

WARNING: Do not look at an exposed lamp in operation. Eye injury can result. For more information about LEDs and eye safety, please refer to the LED Eye Safety application note.



PACKAGING

Cree CXB1820 LEDs are packaged in trays of 20. Five trays are sealed in an anti-static bag and placed inside a carton, for a total of 100 LEDs per carton. Each carton contains 100 LEDs from the same performance bin.

Dimensions are in inches. Tolerances: \pm .13 $x^{\circ} \pm 1^{\circ}$

